


# **Downloading FortiSIEM Products**

FortiSIEM 6.2.0



#### FORTINET DOCUMENT LIBRARY

https://docs.fortinet.com

#### **FORTINET VIDEO GUIDE**

https://video.fortinet.com

#### **FORTINET BLOG**

https://blog.fortinet.com

#### **CUSTOMER SERVICE & SUPPORT**

https://support.fortinet.com

#### **FORTINET TRAINING & CERTIFICATION PROGRAM**

https://www.fortinet.com/training-certification

#### **NSE INSTITUTE**

https://training.fortinet.com

#### **FORTIGUARD CENTER**

https://www.fortiguard.com

#### **END USER LICENSE AGREEMENT**

https://www.fortinet.com/doc/legal/EULA.pdf

#### **FEEDBACK**

Email: techdoc@fortinet.com



01/31/2022

FortiSIEM 6.2.0 Downloading FortiSIEM Products

### TABLE OF CONTENTS

Change Log	4
Downloading FortiSIEM Products	5

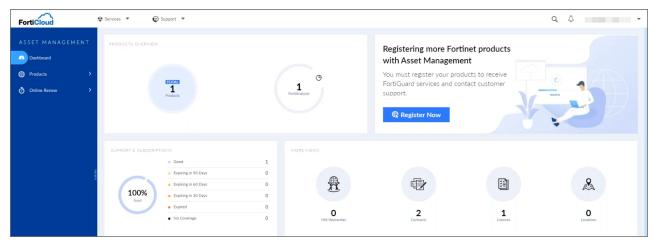
# **Change Log**

Date	Change Description
11/20/2019	Initial version of Downloading FortiSIEM Products for 5.2.6.
03/30/2020	Release of Downloading FortiSIEM Products for 5.3.0.
03/23/2021	Release for 6.2.0.
05/06/2021	Release for 6.2.1.
08/04/2021	Update to Downloading FortiSIEM Products for 6.2.x.
08/09/2021	Update to Downloading FortiSIEM Products for 6.2.x with updated screenshots and steps.

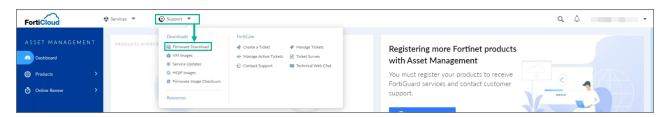
## **Downloading FortiSIEM Products**

Follow these instructions to download FortiSIEM products from the Fortinet Support website.

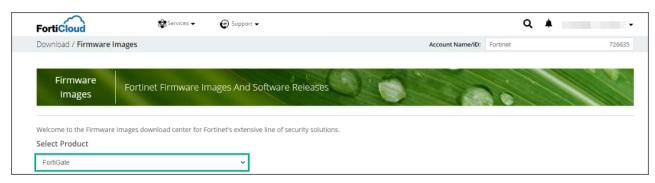
1. Log in to the Fortinet support portal: https://support.fortinet.com/.



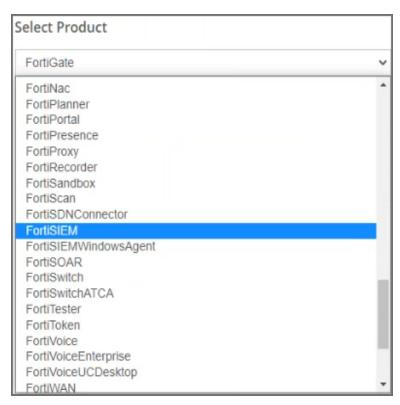
2. Click on the Support drop-down list and select Firmware Download.



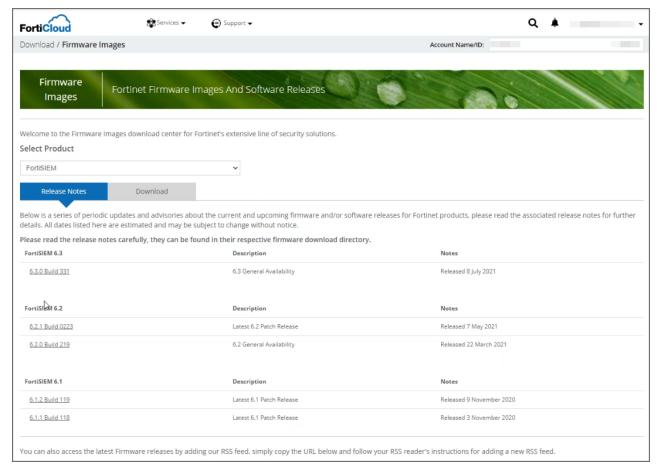
3. Click the Select Product drop-down list.



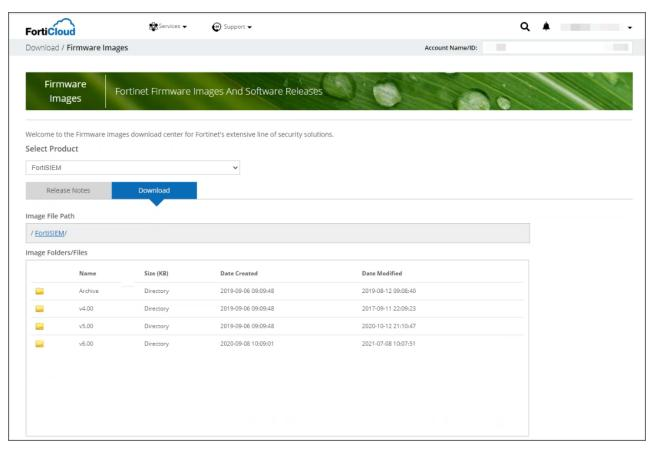
4. Choose FortiSIEM from the drop-down list.



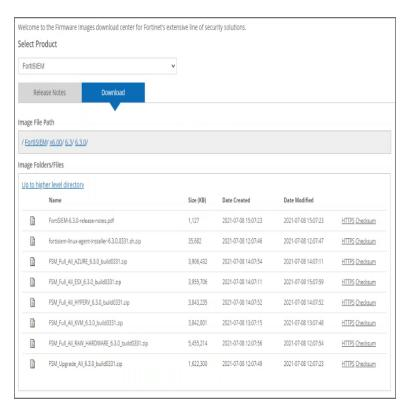
**5.** On the page that opens, select the **Release Notes** tab to download the release notes for the version of the product you want to download.



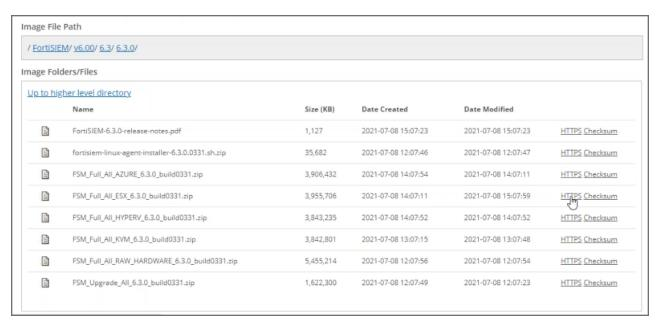
6. Select the **Download** tab. You will see FortiSIEM in the **Image File Path** field.



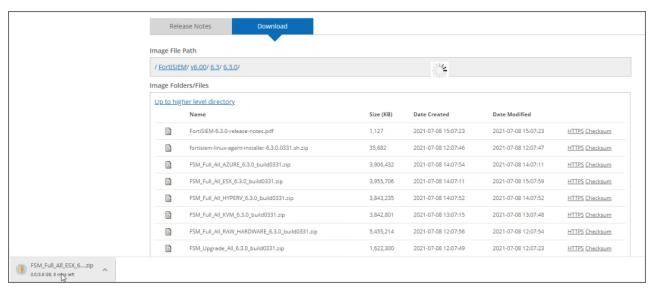
7. Click the version number you want to download. In this example, it is v6.00 > 6.3 > 6.3.0.



8. Click the HTTPS link (on the right) on the image zip file that you would like to download and install. In this example, FSM\_Full\_All\_ESX\_6.3.0\_build0331.zip is selected.



**9.** Your web browser configuration settings may prompt you to save the file. If it does, proceed. In this example, the download occurs automatically, and the download progress is shown in the lower left corner.



**10.** After the download is complete, click the **Checksum** link (on the right) on the image zip file that you downloaded to verify the checksum of the downloaded file with the source file.





modify, transfer, or otherwise revise this publication without notice, and the most current version of the publication shall be applicable.