

Release Notes

FortiManager 7.0.7



FORTINET DOCUMENT LIBRARY

https://docs.fortinet.com

FORTINET VIDEO LIBRARY

https://video.fortinet.com

FORTINET BLOG

https://blog.fortinet.com

CUSTOMER SERVICE & SUPPORT

https://support.fortinet.com

FORTINET TRAINING & CERTIFICATION PROGRAM

https://www.fortinet.com/training-certification

FORTINET TRAINING INSTITUTE

https://training.fortinet.com

FORTIGUARD LABS

https://www.fortiguard.com

END USER LICENSE AGREEMENT

https://www.fortinet.com/doc/legal/EULA.pdf

FEEDBACK

Email: techdoc@fortinet.com



January 5, 2024 FortiManager 7.0.7 Release Notes 02-707-889625-20240105

TABLE OF CONTENTS

Change Log	6
FortiManager 7.0.7 Release	7
Supported models	
FortiManager VM subscription license	
Management extension applications	
Supported models for MEA	
Minimum system requirements	8
Special Notices	10
FortiManager 7.2.3 and later firmware on FortiGuard	10
FortiManager fails to retrieve FortiGate's configuration when external-resource objects include a "g-" prefix	
FortiManager 7.0.7 GUI issues in Google Chrome and Microsoft Edge	
A default admin account is not created when adding a model FGT device	
FortiManager creates faulty dynamic mapping for VPN manager interface during PP import	
FAP-831F not yet supported by AP Manager	
Installing policy packages with 80K rules	
Authorizing FortiGate with FortiClient EMS connected	
View Mode is disabled in policies when policy blocks are used	
FortiManager upgrades from 7.0.0	
Fortinet verified publisher docker image	
Scheduling firmware upgrades for managed devices	
Modifying the interface status with the CLI	
SD-WAN with upgrade to 7.0	
Citrix XenServer default limits and upgrade	
Multi-step firmware upgrades	
Hyper-V FortiManager-VM running on an AMD CPU	
SSLv3 on FortiManager-VM64-AWS	
Upgrade Information	
Downgrading to previous firmware versions	
Firmware image checksums	
FortiManager VM firmware	
SNMP MIB files	
Product Integration and Support	
Supported software	
Web browsers	
FortiOS and FortiOS Carrier	
FortiADC	
FortiAnalyzer	
FortiAuthenticator	
FortiCache	
FortiClient	21

FortiDDoS	21
FortiDeceptor	
FortiFirewall and FortiFirewallCarrier	
FortiMail	
FortiProxy	
FortiSandbox	
FortiSOAR	
FortiSwitch ATCA	
FortiTester	
FortiWeb	
Virtualization	
Feature support	
Language support	24
Supported models	25
FortiGate models	
FortiGate special branch models	
FortiCarrier models	
FortiCarrier special branch models	
FortiADC models	
FortiAnalyzer models	
FortiAuthenticator models	
FortiCache models	
FortiDDoS models	
FortiDeceptor models	
FortiFirewall Models	
FortiFirewallCarrier models FortiMail models	
FortiProxy models	
FortiSandbox models	
FortiSOAR models	
FortiSwitch ATCA models	
FortiTester models	
FortiWeb models	
Resolved Issues	
AP Manager	
Device Manager	
FortiSwitch Manager	
Global ADOM	
Others	
Policy and Objects	
Revision History	47
Services	
System Settings	47
VPN Manager	
Common Vulnerabilities and Exposures	
Known Issues	
AP Manager	
,	

Device Manager	49
Global ADOM	49
Others	50
Policy & Objects	50
Revision History	
System Settings	
VPN Manager	
Appendix A - FortiGuard Distribution Servers (FDS)	53
FortiGuard Center update support	
Appendix B - Default and maximum number of ADOMs supported	
Hardware models	
Virtual Machines	

Change Log

Date	Change Description
2023-03-21	Initial release.
2023-03-22	Added 867809 to Resolved Issues on page 41.
2023-03-23	Updated Resolved Issues on page 41 and Known Issues on page 49.
2023-03-27	Updated FortiGate special branch models on page 28.
2023-04-04	Updated Resolved Issues on page 41 and Known Issues on page 49.
2023-04-14	Updated FortiOS and FortiOS Carrier on page 20.
2023-04-17	Updated Resolved Issues on page 41.
2023-05-02	Updated FortiSandbox on page 22.
2023-05-24	Updated Resolved Issues on page 41 and Known Issues on page 49. Updated Special Notices on page 10
2023-05-31	Updated: • Special Notices on page 10 • Web browsers on page 20 • Known Issues on page 49
2023-06-05	Updated:
2023-06-08	Updated Special Notices on page 10 and Known Issues on page 49.
2023-06-20	Updated Resolved Issues on page 41 and Known Issues on page 49.
2023-06-23	Updated Special Notices on page 10 and Known Issues on page 49.
2023-06-26	Updated Resolved Issues on page 41.
2023-07-12	Updated Special Notices on page 10 and Known Issues on page 49.
2024-01-05	Updated Special Notices on page 10.

FortiManager 7.0.7 Release

This document provides information about FortiManager version 7.0.7 build 0419.



The recommended minimum screen resolution for the FortiManager GUI is 1920 x 1080. Please adjust the screen resolution accordingly. Otherwise, the GUI may not display properly.

This section includes the following topics:

- Supported models on page 7
- FortiManager VM subscription license on page 7
- Management extension applications on page 7

Supported models

FortiManager version 7.0.7 supports the following models:

FortiManager	FMG-200F, FMG-200G, FMG-300F, FMG-400E, FMG-400G, FMG-1000F, FMG-2000E FMG-3000F, FMG-3000G, FMG-3700F, FMG-3700G, and FMG-3900E.
FortiManager VM	FMG_DOCKER, FMG-VM64, FMG_VM64_ALI, FMG-VM64-AWS, FMG-VM64-Azure, FMG-VM64-GCP, FMG-VM64-HV (including Hyper-V 2016, 2019), FMG-VM64-IBM, FMG-VM64-KVM, FMG-VM64-OPC, FMG-VM64-XEN (for both Citrix and Open Source Xen).

FortiManager VM subscription license

The FortiManager VM subscription license supports FortiManager version 6.4.1 and later. For information about supported firmware, see FortiManager VM firmware on page 17.

See also Appendix B - Default and maximum number of ADOMs supported on page 54.

Management extension applications

The following section describes supported models and minimum system requirements for management extension applications (MEA) in FortiManager7.0.7.



FortiManager uses port TCP/443 or TCP/4443 to connect to the Fortinet registry and download MEAs. Ensure that the port is also open on any upstream FortiGates. For more information about incoming and outgoing ports, see the FortiManager 7.0 Ports Guide.

Supported models for MEA

You can use any of the following FortiManager models as a host for management extension applications:

FortiManager	FMG-3000F, FMG-3000G, FMG-3700F, FMG-3700G, and FMG-3900E.
FortiManager VM	FMG_DOCKER, FMG-VM64, FMG_VM64_ALI, FMG-VM64-AWS, FMG-VM64-Azure, FMG-VM64-GCP, FMG-VM64-HV (including Hyper-V 2016, 2019), FMG-VM64-IBM, FMG-VM64-KVM, FMG-VM64-OPC, FMG-VM64-XEN (for both Citrix and Open Source Xen).

Minimum system requirements

By default FortiManager VMs use the following system resource settings:

- 4 vCPU
- 8 GB RAM
- 500 GB disk space

Starting with FortiManager 7.0.0, RAM and CPU is capped at 50% for MEAs. (Use the <code>config system docker</code> command to view the setting.) If FortiManager has 8 CPUs and 16 GB RAM, then only 4 CPUs and 8 GB RAM are available to MEAs by default, and the 4 CPUs and 8 GB RAM are used for all enabled MEAs.

Some management extension applications have minimum system requirements that require you to increase system resources. The following table identifies the minimum requirements for each MEA as well as the recommended system resources to function well in a production environment.

MEA minimum system requirements apply only to the individual MEA and do not take into consideration any system requirements for resource-sensitive FortiManager features or multiple, enabled MEAs. If you are using multiple MEAs, you must increase the system resources to meet the cumulative need of each MEA.

Management Extension Application	Minimum system requirements	Recommended system resources for production*
FortiAlOps	8 vCPU32 GB RAM500 GB disk storage	No change
FortiPortal	4 vCPU8 GB RAM	No change
FortiSigConverter	4 vCPU8 GB RAM	No change
FortiSOAR	• 4 vCPU	• 16 vCPU

Management Extension Application	Minimum system requirements	Recommended system resources for production*
	8 GB RAM500 GB disk storage	64 GB RAMNo change for disk storage
Policy Analyzer	4 vCPU8 GB RAM	No change
SD-WAN Orchestrator	4 vCPU8 GB RAM	4 vCPU12 GB RAM
Universal Connector	1 GHZ vCPU2 GB RAM1 GB disk storage	No change
Wireless Manager (FortiWLM)	4 vCPU8 GB RAM	No change

^{*}The numbers in the *Recommended system resources for production* column are a combination of the default system resource settings for FortiManager plus the minimum system requirements for the MEA.

Special Notices

This section highlights some of the operational changes that administrators should be aware of in 7.0.7.

FortiManager 7.2.3 and later firmware on FortiGuard

Starting in FortiManager 7.2.1, a setup wizard executes to prompt the user for various configuration steps and registration with FortiCare. During the execution, the FortiManager unit attempts to communicate with FortiGuard for a list of FortiManager firmware images currently available on FortiGuard – older and newer.

In the case of FortiManager 7.2.2, a bug in the GUI prevents the wizard from completing and prevents the user from accessing the FortiManager unit. The issue has been fixed in 7.2.3 and later and a CLI command has been added to bypass the setup wizard at login time.

```
config system admin setting
  set firmware-upgrade-check disable
end
```

Fortinet has not uploaded FortiManager 7.2.3 and later firmware to FortiGuard in order to work around the GUI bug, however, the firmware is available for download from the Fortinet Support web site https://support.fortinet.com.

FortiManager fails to retrieve FortiGate's configuration when external-resource objects include a "g-" prefix

Scenario: Multi-VDOM is enabled on FGTs version 6.4 and external-resource objects are created globally; these objects are being used in webfilter and firewall policies. After upgarding the FGTs to v7.0, the FGTs automatically add a "g-" prefix to the global external-resource. However, FMG has not supported this prefix yet, so FMG fails to retrieve FGT's configuration to DB.

Workaround: There are two workarounds; use the approach that works best for your environment. If it is possible, create a new backup of your FMG and FGT(s) before making any changes.

First workaround approach:

- 1. Re-create all threat feeds locally in VDOM configuration and update policies and security profiles that reference them to the local threat feed vs. the global feed.
- 2. Delete the global threat feed objects.

Second workaround approach:

- 1. Perform policy reinstallation. FMG adds original threat feed objects within the VDOM configuration without the 'g' prefix.
- 2. FMG reports 'install OK/verify FAIL' at the end of the policy installation.
- 3. Run scripts to delete the global threat feed objects (objects with the 'g' prefix) from the FGT.
- 4. Retrieve the FGT configuration from FMG.

5. Perform another policy installation to update the configuration synchronization status between the FGT and FMG. No commands are pushed during this stage according to the install wizard.

FortiManager 7.0.7 GUI issues in Google Chrome and Microsoft Edge

The FortiManager 7.0.7 GUI may not work properly in Google Chrome version 114 (114.0.5735.91) and Microsoft Edge version 114 (114.0.1823.37).

For information about supported web browsers, see Web browsers on page 20.

A default admin account is not created when adding a model FGT device

If an admin account is needed on the FGT after adding the model device, enter the following command in the FGT CLI:

```
config system admin
   edit admin
    set password {password}
    set accprofile super_admin
   next
end
```

FortiManager creates faulty dynamic mapping for VPN manager interface during PP import

If policy changes are made directly on the FortiGates, the subsequent PP import creates faulty dynamic mappings for VPN manager.

It is strongly recommended to create a fresh backup of the FortiManager's configuration prior to this workaround. Perform the following command to check & repair the FortiManager's configuration database:

```
diagnose cdb check policy-packages <adom>
```

After executing this command, FortiManager will remove the invalid mappings of vpnmgr interfaces.

FAP-831F not yet supported by AP Manager

The AP Manager module does not yet support the FAP-831F model.

Installing policy packages with 80K rules

A minimum of 32 GB of memory is required on FortiManager to support the installation of 80K rules to managed FortiGates.

Authorizing FortiGate with FortiClient EMS connected

Please follow the steps below when managing FortiClient EMS Connector's configuration via FortiManager:

- 1. Add a FortiGate device to FortiManager.
- 2. Create FortiClient EMS Connector's configuration on FortiManager.
- 3. Install the configuration onto the FortiGate device.

If the order of the steps is not followed, FortiClient EMS may not authorize the FortiGate device.

View Mode is disabled in policies when policy blocks are used

When policy blocks are added to a policy package, the *View Mode* option is no longer available, and policies in the table cannot be arranged by *Interface Pair View*. This occurs because policy blocks typically contain multiple policies using different incoming and outgoing interfaces, however, *View Mode* is still disabled even when policy blocks respect the interface pair.

FortiManager upgrades from 7.0.0

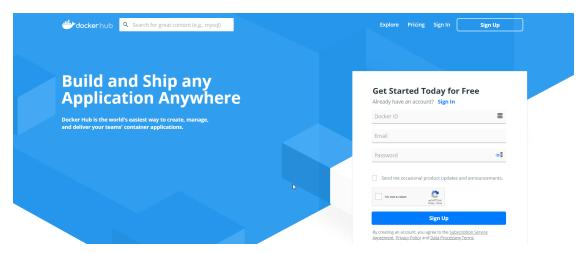
When upgrading from FortiManager 7.0.0, you must first upgrade to 7.0.1 before going to 7.0.2 and later. This is required to correct an issue that causes FortiManager to download unnecessary objects from FortiGuard. Please contact FortiManager support for more information if required.

Fortinet verified publisher docker image

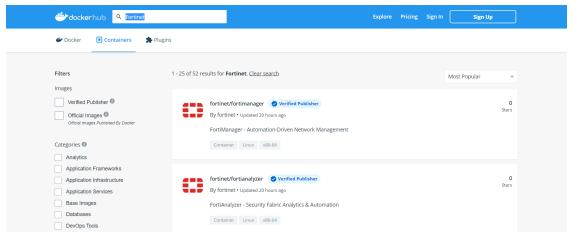
FortiManager docker images are available for download from Fortinet's Verified Publisher public repository on dockerhub.

To download the FortiManager image from dockerhub:

1. Go to dockerhub at https://hub.docker.com/.
The dockerhub home page is displayed.

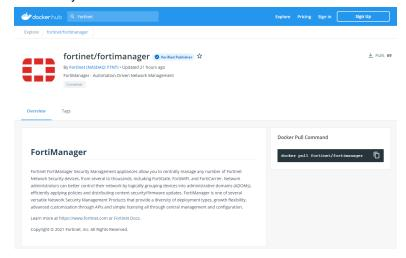


- 2. In the banner, click Explore.
- **3.** In the search box, type *Fortinet*, and press *Enter*. The *fortinet/fortimanager* and *fortinet/fortianalyzer* options are displayed.



4. Click fortinet/fortimanager.

The *fortinet/fortimanager* page is displayed, and two tabs are available: *Overview* and *Tags*. The *Overview* tab is selected by default.



5. On the *Overview* tab, copy the docker pull command, and use it to download the image. The CLI command from the *Overview* tab points to the latest available image. Use the *Tags* tab to access different versions when available.

Scheduling firmware upgrades for managed devices

Starting in FortiManager 7.0.0, firmware templates should be used to schedule firmware upgrades on managed FortiGates. Attempting firmware upgrade from the FortiManager GUI by using legacy methods may ignore the *schedule upgrade* option and result in FortiGates being upgraded immediately.

Modifying the interface status with the CLI

Starting in verion 7.0.1, the CLI to modify the interface status has been changed from up/down to enable/disable.

For example:

```
config system interface
  edit port2
    set status <enable/disable>
  next
end
```

SD-WAN with upgrade to 7.0

Due to design change with SD-WAN Template, upgrading to FortiManager 7.0 may be unable to maintain dynamic mappings for all SD-WAN interface members. Please reconfigure all the missing interface mappings after upgrade.

Citrix XenServer default limits and upgrade

Citrix XenServer limits ramdisk to 128M by default. However the FMG-VM64-XEN image is larger than 128M. Before updating to FortiManager 6.4, increase the size of the ramdisk setting on Citrix XenServer.

To increase the size of the ramdisk setting:

1. On Citrix XenServer, run the following command:

```
xenstore-write /mh/limits/pv-ramdisk-max-size 536,870,912
```

2. Confirm the setting is in effect by running xenstore-ls.

```
limits = ""
pv-kernel-max-size = "33554432"
pv-ramdisk-max-size = "536,870,912"
boot-time = ""
```

3. Remove the pending files left in /run/xen/pygrub.



The ramdisk setting returns to the default value after rebooting.

Multi-step firmware upgrades

Prior to using the FortiManager to push a multi-step firmware upgrade, confirm the upgrade path matches the path outlined on our support site. To confirm the path, please run:

dia fwmanager show-dev-upgrade-path <device name> <target firmware>

Alternatively, you can push one firmware step at a time.

Hyper-V FortiManager-VM running on an AMD CPU

A Hyper-V FMG-VM running on a PC with an AMD CPU may experience a kernel panic. Fortinet recommends running VMs on an Intel-based PC.

SSLv3 on FortiManager-VM64-AWS

Due to known vulnerabilities in the SSLv3 protocol, FortiManager-VM64-AWS only enables TLSv1 by default. All other models enable both TLSv1 and SSLv3. If you wish to disable SSLv3 support, please run:

config system global
set ssl-protocol t1sv1
end

Upgrade Information



Prior to upgrading your FortiManager, please review the FortiManager Upgrade Guide in detail as it includes all of the necessary steps and associated details required to upgrade your FortiManager device or VM.

See FortiManager 7.0.7 Upgrade Guide.

You can upgrade to FortiManager 7.0.7 from the following versions:

- FortiManager 6.4.0 to 6.4.x
- FortiManager 7.0.1 to 7.0.x

See also FortiManager upgrades from 7.0.0 on page 12.



Before upgrading FortiManager, check ADOM versions. Check the ADOM versions supported by the destination firmware and the current firmware. If the current firmware uses ADOM versions not supported by the destination firmware, upgrade ADOM versions in FortiManager before upgrading FortiManager to the destination firmware version.

For example, FortiManager 6.4 supports ADOM versions 6.0, 6.2, and 6.4, but FortiManager 7.0 supports ADOM versions 6.2, 6.4, and 7.0. Before you upgrade FortiManager 6.4 to 7.0, ensure that all ADOM 6.0 versions have been upgraded to ADOM version 6.2 or later. See FortiManager 7.0.7 Upgrade Guide.

This section contains the following topics:

- · Downgrading to previous firmware versions on page 16
- Firmware image checksums on page 17
- FortiManager VM firmware on page 17
- SNMP MIB files on page 18

Downgrading to previous firmware versions

FortiManager does not provide a full downgrade path. You can downgrade to a previous firmware release by using the GUI or CLI, but doing so results in configuration loss. A system reset is required after the firmware downgrade process has completed. To reset the system, use the following CLI commands via a console port connection:

```
execute reset {all-settings | all-except-ip}
execute format {disk | disk-ext4 | disk-ext3}
```

Firmware image checksums

The MD5 checksums for all Fortinet software and firmware releases are available at the Customer Service & Support portal, https://support.fortinet.com. After logging in, go to *Download > Firmware Image Checksums*, enter the image file name including the extension, and select *Get Checksum Code*.

FortiManager VM firmware

Fortinet provides FortiManager VM firmware images for Amazon AWS, Citrix and Open Source XenServer, Linux KVM, Microsoft Hyper-V Server, and VMware ESX/ESXi virtualization environments.

Amazon Web Services

• The 64-bit Amazon Machine Image (AMI) is available on the AWS marketplace.

Citrix XenServer and Open Source XenServer

- .out: Download the 64-bit firmware image to upgrade your existing FortiManager VM installation.
- .out.OpenXen.zip: Download the 64-bit package for a new FortiManager VM installation. This package contains the QCOW2 file for the Open Source Xen Server.
- .out.CitrixXen.zip: Download the 64-bit package for a new FortiManager VM installation. This package contains the Citrix XenServer Virtual Appliance (XVA), Virtual Hard Disk (VHD), and OVF files.

Google Cloud Platform

- .out: Download the 64-bit firmware image to upgrade your existing FortiManager VM installation.
- .out.gcp.zip: Download the 64-bit package for a new FortiManager VM installation.

Linux KVM

- .out: Download the 64-bit firmware image to upgrade your existing FortiManager VM installation.
- .out.kvm.zip: Download the 64-bit package for a new FortiManager VM installation. This package contains QCOW2 that can be used by qemu.

Microsoft Azure

The files for Microsoft Azure have AZURE in the filenames, for example cproduct>_VM64_AZURE-v<number>-build<number>-FORTINET.out.hyperv.zip.

• .out: Download the firmware image to upgrade your existing FortiManager VM installation.

Microsoft Hyper-V Server

The files for Microsoft Hyper-V Server have HV in the filenames, for example, cproduct>_VM64_HV-v<number>-build<number>-FORTINET.out.hyperv.zip.

- .out: Download the firmware image to upgrade your existing FortiManager VM installation.
- .hyperv.zip: Download the package for a new FortiManager VM installation. This package contains a Virtual Hard Disk (VHD) file for Microsoft Hyper-V Server.



Microsoft Hyper-V 2016 is supported.

Oracle Private Cloud

- out: Download the 64-bit firmware image to upgrade your existing FortiManager VM installation.
- .out.opc.zip: Download the 64-bit package for a new FortiManager VM installation.

VMware ESX/ESXi

- .out: Download the 64-bit firmware image to upgrade your existing VM installation.
- .ovf.zip: Download either the 64-bit package for a new VM installation. This package contains an Open Virtualization Format (OVF) file for VMware and two Virtual Machine Disk Format (VMDK) files used by the OVF file during deployment.



For more information see the FortiManager Data Sheet available on the Fortinet web site. VM installation guides are available in the Fortinet Document Library.

SNMP MIB files

You can download the FORTINET-FORTIMANAGER-FORTIANALYZER.mib MIB file in the firmware image file folder. The Fortinet Core MIB file is located in the main FortiManager version 5.00 file folder.

Product Integration and Support

This section lists FortiManager 7.0.7 support of other Fortinet products. It also identifies what FortiManager features are supported for managed platforms and what languages FortiManager supports. It also lists which Fortinet models can be managed by FortiManager.

The section contains the following topics:

- Supported software on page 19
- Feature support on page 23
- · Language support on page 24
- Supported models on page 25

Supported software

FortiManager 7.0.7 supports the following software:

- Web browsers on page 20
- FortiOS and FortiOS Carrier on page 20
- FortiADC on page 20
- FortiAnalyzer on page 20
- FortiAuthenticator on page 21
- FortiCache on page 21
- FortiClient on page 21
- FortiDDoS on page 21
- FortiDeceptor on page 21
- FortiFirewall and FortiFirewallCarrier on page 21
- FortiMail on page 22
- · FortiProxy on page 22
- FortiSandbox on page 22
- FortiSOAR on page 22
- FortiSwitch ATCA on page 23
- FortiTester on page 23
- FortiWeb on page 23
- · Virtualization on page 23



To confirm that a device model or firmware version is supported by the current firmware version running on FortiManager, run the following CLI command:

diagnose dvm supported-platforms list



Always review the Release Notes of the supported platform firmware version before upgrading your device.

Web browsers

FortiManager 7.0.7 supports the following web browsers:

- Microsoft Edge 102 (102.0.1245.33 or later)
- · Mozilla Firefox version 101
- · Google Chrome version 113



Please note the GUI may not work properly in Google Chrome version 114 (114.0.5735.91) and Microsoft Edge version 114 (114.0.1823.37).

Other web browsers may function correctly, but are not supported by Fortinet.

FortiOS and FortiOS Carrier



The FortiManager Release Notes communicate support for FortiOS versions that are available at the time of the FortiManager 7.0.7 release. For additional information about other supported FortiOS versions, please refer to the FortiManager compatibility chart in the Fortinet Document Library.

See FortiManager compatibility with FortiOS.

FortiManager 7.0.7 supports the following versions of FortiOS and FortiOS Carrier:

- 7.0.0 to 7.0.11
- 6.4.0 to 6.4.12
- 6.2.0 to 6.2.14

FortiADC

FortiManager 7.0.7 supports the following versions of FortiADC:

- 7.0.0 and later
- 6.2.0 and later
- 6.1.0 and later

FortiAnalyzer

FortiManager 7.0.7 supports the following versions of FortiAnalyzer:

- 7.0.0 and later
- 6.4.0 and later
- 6.2.0 and later

FortiAuthenticator

FortiManager 7.0.7 supports the following versions of FortiAuthenticator:

- 6.4.0 and later
- 6.3.0 and later
- 6.2.0 and later

FortiCache

FortiManager 7.0.7 supports the following versions of FortiCache:

- 4.2.0 and later
- 4.1.0 and later
- 4.0.0 and later

FortiClient

FortiManager 7.0.7 supports the following versions of FortiClient:

- 7.0.0 and later
- 6.4.0 and later
- 6.2.1 and later

FortiDDoS

FortiManager 7.0.7 supports the following versions of FortiDDoS:

- 6.3.0 and later
- 6.2.0 and later
- 6.1.0 and later

Limited support. For more information, see Feature support on page 23.

FortiDeceptor

FortiManager 7.0.7 supports the following versions of FortiDeceptor:

- 4.1 and later
- · 4.0 and later
- 3.3 and later

FortiFirewall and FortiFirewallCarrier

FortiManager 7.0.7 supports the following versions of FortiFirewall and FortiFirewallCarrier:

- 7.0.0 and later
- 6.4.0 and later
- 6.2.0 and later

FortiMail

FortiManager 7.0.7 supports the following versions of FortiMail:

- 7.0.0 and later
- 6.4.0 and later
- 6.2.0 and later

FortiProxy

FortiManager 7.0.7 supports configuration management for the following versions of FortiProxy:

- 7.0.7
- 7.0.6
- 7.0.5



Configuration management support is identified as *Management Features* in these release notes. See Feature support on page 23.

FortiManager 7.0.7 supports logs from the following versions of FortiProxy:

- 7.0.0 to 7.0.7
- 2.0.0 to 2.0.5
- 1.2.0 to 1.2.13
- 1.1.0 to 1.1.6
- 1.0.0 to 1.0.7

FortiSandbox

FortiManager 7.0.7 supports the following versions of FortiSandbox:

- 4.2.0 and later
- 4.0.0 and 4.0.1
- 3.2.0 and later
- 3.1.0 and later

FortiSOAR

FortiManager 7.0.7 supports the following versions of FortiSOAR:

- 7.0.0 and later
- 6.4.0 and later

6.0.0 and later

FortiSwitch ATCA

FortiManager 7.0.7 supports the following versions of FortiSwitch ATCA:

- 5.2.0 and later
- 5.0.0 and later
- 4.3.0 and later

FortiTester

FortiManager 7.0.7 supports the following versions of FortiTester:

- 7.0.0 and later
- 4.2.0 and later
- 4.1.0 and later

FortiWeb

FortiManager 7.0.7 supports the following versions of FortiWeb:

- 7.0.0 and later
- 6.4.0 and later
- 6.3.0 and later

Virtualization

FortiManager 7.0.7 supports the following virtualization software:

- · Amazon Web Service AMI, Amazon EC2, Amazon EBS
- Citrix XenServer 7.2
- · Google Cloud Platform
- Linux KVM Redhat 7.1
- · Microsoft Azure
- · Microsoft Hyper-V Server 2012, 2016, and 2019
- Nutanix AHV (AOS 5.10.5)
- OpenSource XenServer 4.2.5
- · Oracle Private Cloud
- VMware ESXi versions 6.5 and later

Feature support

The following table lists FortiManager feature support for managed platforms.

Platform	Management Features	FortiGuard Update Services	VM License Activation	Reports	Logging
FortiGate	✓	√	✓	✓	√
FortiCarrier	✓	✓	✓	✓	✓
FortiADC		✓	✓		
FortiAnalyzer			✓	✓	✓
FortiAuthenticator					✓
FortiCache			✓	✓	✓
FortiClient		\checkmark		✓	✓
FortiDDoS			✓	✓	✓
FortiDeceptor		\checkmark			
FortiFirewall	✓				✓
FortiFirewall Carrier	✓				✓
FortiMail		✓	✓	✓	✓
FortiProxy	✓	✓	✓	✓	✓
FortiSandbox		✓	✓	✓	✓
FortiSOAR		✓	✓		
FortiSwitch ATCA	✓				
FortiTester		\checkmark			
FortiWeb		√	✓	✓	✓
Syslog					√

Language support

The following table lists FortiManager language support information.

Language	GUI	Reports
English	✓	✓
Chinese (Simplified)	\checkmark	\checkmark
Chinese (Traditional)	\checkmark	\checkmark
French		\checkmark
Japanese	\checkmark	\checkmark

Language	GUI	Reports
Korean	✓	✓
Portuguese		\checkmark
Spanish		\checkmark

To change the FortiManager language setting, go to System Settings > Admin > Admin Settings, in Administrative Settings > Language select the desired language on the drop-down menu. The default value is Auto Detect.

Russian, Hebrew, and Hungarian are not included in the default report languages. You can create your own language translation files for these languages by exporting a predefined language from FortiManager, modifying the text to a different language, saving the file as a different language name, and then importing the file into FortiManager. For more information, see the *FortiManager Administration Guide*.

Supported models

The following tables list which FortiGate, FortiCarrier, FortiDDoS, FortiAnalyzer, FortiMail, FortiSandbox, FortiSwitch ATCA, FortiWeb, FortiCache, FortiProxy, and FortiAuthenticator models and firmware versions that can be managed by a FortiManager or send logs to a FortiManager running version 7.0.7.



Software license activated LENC devices are supported, if their platforms are in the supported models list. For example, support of FG-3200D indicates support of FG-3200D-LENC.

This section contains the following topics:

- FortiGate models on page 26
- FortiGate special branch models on page 28
- FortiCarrier models on page 32
- FortiCarrier special branch models on page 33
- FortiADC models on page 35
- FortiAnalyzer models on page 35
- FortiAuthenticator models on page 36
- · FortiCache models on page 36
- FortiDDoS models on page 36
- FortiDeceptor models on page 36
- · FortiFirewall models on page 37
- FortiFirewallCarrier models on page 37
- FortiMail models on page 38
- · FortiProxy models on page 38
- FortiSandbox models on page 38
- FortiSOAR models on page 39
- FortiSwitch ATCA models on page 39
- FortiTester models on page 39
- FortiWeb models on page 40

FortiGate models

The following FortiGate models are released with FortiOS firmware. For information about supported FortiGate models on special branch releases of FortiOS firmware, see FortiGate special branch models on page 28.

Model **Firmware Version** FortiGate: FortiGate-40F, FortiGate-40F-3G4G, FortiGate-60E, FortiGate-60E-DSL, 7.0 FortiGate-60EDSLJ, FortiGate-60E-POE, FortiGate-60F, FortiGate-61E, FortiGate-61F, FortiGate-70F, FortiGate-71F, FortiGate-80E, FortiGate-80E, FortiGate-80F, FortiG 80F-Bypass, FortiGate-80F-POE, FortiGate-81E, FortiGate-81E-POE, FortiGate-81F, FortiGate-81F-POE, FortiGate-90E, FortiGate-91E, FortiGate-100E, FortiGate-100EF, FortiGate-100F, FortiGate-101E, FortiGate-101F, FortiGate-140E, FortiGate-140E-POE, FortiGate-200E, FortiGate-200F, FortiGate-201E, FortiGate-201F, FortiGate-300D, FortiGate-300E, FortiGate301E, FortiGate-400D, FortiGate-400E, FortiGate-400E-Bypass, FortiGate-400F, FortiGate-401E, FortiGate-401F, FortiGate-500D, FortiGate-500E, FortiGate-501E, FortiGate-600D, FortiGate-600E, FortiGate-600F, FortiGate-601E, FortiGate-601F, FortiGate-800D, FortiGate-900D, FortiGate-1000D, FortiGate-1100E, FortiGate-1101E, FortiGate-1200D, FortiGate-1500D, FortiGate-1500DT, FortiGate-1800F, FortiGate-1801F, FortiGate-2000E, FortiGate-2200E, FortiGate-2201E, FortiGate-2500E, FortiGate-2600F, FortiGate-2601F, FortiGate-3000D, FortiGate-3000F, FortiGate-3001F, FortiGate-3100D, FortiGate-3200D, FortiGate-3300E, FortiGate-3301E, FortiGate-3400E, FortiGate-3401E, FortiGate-3500F, FortiGate-3501F, FortiGate-3600E, FortiGate-3601E, FortiGate-3700D, FortiGate-3800D, FortiGate-3810D, FortiGate-3815D, FortiGate3960E, FortiGate-3980E, FortiGate-4200F, FortiGate-4201F, FortiGate-4400F, FortiGate-4401F FortiGate 5000 Series: FortiGate-5001D, FortiGate-5001E, FortiGate-5001E1 FortiGate DC: FortiGate-401E-DC, FortiGate-800D-DC, FortiGate-1100E-DC, FortiGate-1500D-DC, FortiGate-1800F-DC, FortiGate-1801F-DC, FortiGate-2201E-ACDC, FortiGate-2600F-DC, FortiGate-2601F-DC, FortiGate-3000D-DC, FortiGate-3100D-DC, FortiGate-3200D-DC, FortiGate-3400E-DC, FortiGate-3401E-DC, FortiGate-3600E-DC, FortiGate-3700D-DC, FortiGate-3800D-DC, FortiGate-3810D-DC, FortiGate-3815D-DC, FortiGate-3960E-DC, FortiGate-3980E-DC, FortiGate-4200F-DC, FortiGate-4201F-DC, FortiGate-4400F-DC, FortiGate-4401F-DC FortiGate ACDC: FortiGate-2201E-ACDC, FortiGate-3960E-ACDC FortiWiFi: FortiWiFi-40F, FortiWiFi-40F-3G4G, FortiWiFi-60E, FortiWiFi-60E-DSL, FortiWiFi-60E-DSLJ, FortiWiFi-60F, FortiWiFi-61E, FortiWiFi-61F, FortiWiFi-80F-2R, FortiWiFi-81F-2R, FortiWiFi-81F-2R-3G4G-POE, FortiWiFi-81F-2R-POE FortiGate VM: FortiGate-VM64, FortiGate-VM64-ALI, FortiGate-VM64-AWS, FortiGate-VM64-Azure, FortiGate-VM64-GCP, FortiGate-VM64-HV, FortiGate-VM64-IBM, FortiGate-VM64-KVM, FortiGate-VM64-OPC, FortiGate-VM64-RAXONDEMAND, FortiGateVM64-Xen, FortiGate-VMX, FortiGate-VMX-Service-Manager, FortiGate-ARM64-AWS, FortiGate-ARM64-KVM, FortiGate-ARM64-OCI, FortiOS VM: FortiOS-VM64, FortiOS-VM64-HV, FortiOS-VM64-KVM, FortiOS-VM64-Xen FortiGateRugged: FortiGateRugged-60F, FortiGateRugged-60F-3G4G

Model Firmware Version

6.4

FortiGate: FortiGate-40F, FortiGate-40F-3G4G, FortiGate-60E, FortiGate-60E-DSL, FortiGate-60E-DSLJ, FortiGate-60E-POE, FortiGate-60F, FortiGate-61E, FortiGate-61F, FortiGate-80E, FortiGate80E-POE, FortiGate-80F, FortiGate-80F, SortiGate-80F, FortiGate-80F, For 81E, FortiGate-80F-POE, FortiGate-81E-POE, FortiGate-81F, FortiGate-81F-POE, FortiGate-90E, FortiGate-91E, FortiGate-100D, FortiGate-100E, FortiGate-100EF, FortiGate-100F, FortiGate-101E, FortiGate-101F, FortiGate-140E, FortiGate-140E-POE, FortiGate-200E, FortiGate-200F, FortiGate-201E, FortiGate-201F, FortiGate-300D, FortiGate-300E, FortiGate-301E, FortiGate-400D, FortiGate-400E, FortiGate-400E-Bypass, FortiGate-401E, FortiGate-500D, FortiGate-500E, FortiGate-501E, FortiGate-600D, FortiGate-600E, FortiGate-601E, FortiGate-800D, FortiGate-900D, FortiGate-1000D, FortiGate-1100E, FortiGate-1101E, FortiGate-1200D, FortiGate-1500D, FortiGate-1500DT, FortiGate-1800F, FortiGate-1801F, FortiGate-2000E, FortiGate-2200E, FortiGate-2201E, FortiGate-2500E, FortiGate-2600F, FortiGate-2601F, FortiGate-3000D, FortiGate-3100D, FortiGate-3200D, FortiGate-3300E, FortiGate-3301E, FortiGate-3400E, FortiGate-3401E, FortiGate-3600E, FortiGate-3601E, FortiGate-3700D, FortiGate-3800D, FortiGate-3810D, FortiGate-3815D, FortiGate-3960E, FortiGate-3980E, FortiGate-4200F, FortiGate-4201F, FortiGate-4400F, FortiGate-4401F

FortiGate 5000 Series: FortiGate-5001D, FortiGate-5001E, FortiGate-5001E1

FortiGate DC: FortiGate-401E-DC, FortiGate-800D-DC, FortiGate-1100E-DC, FortiGate-1500D-DC, FortiGate-1800F-DC, FortiGate-1801F-DC, FortiGate-2600F-DC, FortiGate-2601F-DC, FortiGate-3000D-DC, FortiGate-3100D-DC, FortiGate-3200D-DC, FortiGate-3400E-DC, FortiGate-3401E-DC, FortiGate-3600E-DC, FortiGate-3700D-DC, FortiGate-3800D-DC, FortiGate-3810D-DC, FortiGate-3815D-DC, FortiGate-3960E-DC, FortiGate-4200F-DC, FortiGate-4201F-DC, FortiGate-4400F-DC, FortiGate-4401F-DC

FortiGate ACDC: FortiGate-2201E-ACDC, FortiGate-3960E-ACDC

FortiGate Hardware Low Encryption: FortiGate-100D-LENC

FortiWiFi: FortiWiFi-40F, FortiWiFi-40F-3G4G, FortiWiFi-60E, FortiWiFi-60E-DSL, FortiWiFi-60E-DSLJ, FortiWiFi-61E, FortiWiFi-61F,

FortiGate VM: FortiGate-VM64, FortiGate-VM64-ALI, FortiGate-VM64-AWS, FortiGate-VM64-AZURE, FortiGate-VM64-AZUREONDEMAND, FortiGate-VM64-GCP, FortiGate-VM64-GCPONDEMAND, FortiGate-VM64-HV, FortiGate-VM64-IBM, FortiGate-VM64-KVM, FortiGate-VM64-OPC, FortiGate-VM64-RAXONDEMAND, FortiGate-VM64-Xen, FortiGate-VMX, FortiGate-VMX-Service-Manager, FortiGate-VM64-IBM

FortiOS VM: FortiOS-VM64. FortiOS-VM64-HV. FortiOS-VM64-KVM. FortiOS-VM64-Xen

FortiGateRugged: FortiGateRugged-60F, FortiGateRugged-60F-3G4G

Model Firmware Version

6.2

FortiGate: FortiGate-30E, FortiGate-30E-3G4G-GBL, FortiGate-30E-3G4G-INTL, FortiGate-30E-3G4G-NAM, FortiGate-40F, FortiGate-40F-3G4G, FortiGate-50E, FortiGate-51E, FortiGate-52E, FortiGate-60E, FG-60E-DSL, FG-60E-DSLJ, FortiGate-60E-POE, FortiGate-60F, FortiGate-61E, FortiGate-61F, FortiGate-80D, FortiGate-80E, FortiGate-80E-POE, FortiGate-80F, FortiGate-80F-Bypass, FortiGate-80F-POE, FortiGate-81E, FortiGate-81E POE, FortiGate-81F, FortiGate-81F-POE, FortiGate-90E, FortiGate-91E, FortiGate-92D, FortiGate-100D, FortiGate-100E, FortiGate-100EF, FortiGate-100F, FortiGate-101E, FortiGate-101F, FortiGate-140D, FortiGate-140D-POE, FortiGate-140E, FortiGate-140E-POE, FortiGate-200E, FortiGate-201E, FortiGate-300D, FortiGate-300E, FortiGate-301E, FortiGate-400D, FG-400E, FG-400E-Bypass, FG-401E, FortiGate-500D, FortiGate-500E, FortiGate-501E, FortiGate-600D, FortiGate-600E, FortiGate-601E, FortiGate-800D, FortiGate-900D, FortiGate-1000C, FortiGate-1000D, FortiGate-1100E, FortiGate-1101E, FortiGate-1200D, FortiGate-1500D, FortiGate-1500DT, FortiGate-2000E, FortiGate-2200E, FortiGate-2201E, FortiGate-2500E, FortiGate-3000D, FortiGate-3100D, FortiGate-3200D, FortiGate-3300E, FortiGate-3301E, FortiGate-3400E, FortiGate-3401E, FortiGate-3600E, FortiGate-3601E, FortiGate-3700D, FortiGate-3800D, FortiGate-3810D, FortiGate-3815D, FortiGate-3960E. FortiGate-3980E

FortiGate 5000 Series: FortiGate-5001D, FortiGate-5001E, FortiGate-5001E1

FortiGate DC: FortiGate-80C-DC, FortiGate-401E-DC, FortiGate-600C-DC, RortiGate-800C-DC, FortiGate-800D-DC, FortiGate-1000C-DC, FortiGate-1100E-DC, FortiGate-1500D-DC, FortiGate-3000D-DC, FortiGate-3100D-DC, FortiGate-3200D-DC, FortiGate-3240C-DC, FortiGate-3400E-DC, FortiGate-3401E-DC, FortiGate-3600E-DC, FortiGate-3700D-DC, FortiGate-3800D-DC, FortiGate-3810D-DC, FortiGate-3815D-DC, FortiGate-3960E-DC, FortiGate-3980E-DC

FortiGate Hardware Low Encryption: FortiGate-80C-LENC, FortiGate-100D-LENC, FortiGate-600C-LENC, FortiGate-1000C-LENC

FortiWiFi: FortiWiFi-30E, FortiWiFi-30E-3G4G-INTL, FortiWiFi-30E-3G4G-NAM, FortiWiFi-40F, FortiWiFi-40F-3G4G, FortiWiFi-50E, FortiWiFi-50E-2R, FortiWiFi-51E, FortiWiFi-60E, FortiWiFi-60E-DSLJ, FortiWiFi-60E, FortiWiFi-61E, FortiWiFi-61F, FortiWiFi-80F-2R, FortiWiFi-81F-2R, FortiWiFi-81F-2R-POE,

FortiGate-VM: FortiGate-VM64, FortiGate-VM64-ALI, FortiGate-VM64-ALIONDEMAND, FortiGate-VM64-AWS, FortiGate-VM64-AWSONDEMAND, FortiGate-VM64-AZUREONDEMAND, FortiGate-VM64-Azure, FortiGate-VM64-GCP, FortiGate-VM64-GCPONDEMAND, FortiGate-VM64-HV, FortiGate-VM64-KVM, FortiGate-VM64-OPC, FortiGate-VM64-RAXONDEMAND, FortiGate-VM64-Xen, FortiGate-VMX-Service-Manager

FortiOS: FortiOS-VM64, FortiOS-VM64-HV, FortiOS-VM64-KVM, FortiOS-VM64-Xen

FortiGate Rugged: FortiGateRugged-30D, FortiGateRugged-35D, FortiGateRugged-60F, FortiGateRugged-60F-3G4G, FortiGateRugged-90D

FortiGate special branch models

The following FortiGate models are released on special branches of FortiOS. FortiManager version 7.0.7 supports these models on the identified FortiOS version and build number.

For information about supported FortiGate models released with FortiOS firmware, see FortiGate models on page 26.

FortiOS 7.0

	- 40-014	- 420 - W.
FortiGate Model	FortiOS Version	FortiOS Build
FortiGate-80F-DSL	7.0.11	4974
FortiGate-1000F FortiGate-1001F	7.0.10	6503
FortiGate-1500G FortiGate-1501G	7.0.9	6458
FortiGate-3200F FortiGate-3201F	7.0.10	6506
FortiGate-3700F FortiGate-3701F	7.0.10	6506
FortiGate-4800F FortiGate-4801F	7.0.10	6506
FortiGate-6000F FortiGate-6300F FortiGate-6300F-DC FortiGate-6301F FortiGate-6301F-DC FortiGate-6500F FortiGate-6500F-DC FortiGate-6501F FortiGate-6501F-DC	7.0.10	0117
FortiGate-7000E FortiGate-7030E FortiGate-7040E FortiGate-7060E FortiGate-7060E-8-DC	7.0.10	0117
FortiGate-7000F FortiGate-7081F FortiGate-7121F FortiGate-7121F-2 FortiGate-7121F-2-DC FortiGate-7121F-DC	7.0.10	0117
FortiGateRugged-70F FortiGateRugged-70F-3G4G	7.0.11	6565

FortiOS 6.4

FortiGate Model	FortiOS Version	FortiOS Build
FortiGate-400F FortiGate-401F	6.4.12	5429
FortiGate-600F FortiGate-601F	6.4.12	5429
FortiWiFi-80F-2R FortiWiFi-81F-2R FortiWiFi-81F-2R-3G4G-POE FortiWiFi-81F-2R-POE FortiWiFi-80F-2R-3G4G-DSL	6.4.8	5033
FortiGate-3500F	6.4.6	5886
FortiGate-3501F	6.4.6	6132
FortiGate-6000F FortiGate-6300F FortiGate-6300F-DC FortiGate-6301F FortiGate-6301F-DC FortiGate-6500F FortiGate-6500F-DC FortiGate-6501F FortiGate-6501F-DC	6.4.12	1914
FortiGate-7000E FortiGate-7030E FortiGate-7040E FortiGate-7060E FortiGate-7060E-8-DC	6.4.12	1914
FortiGate-7000F FortiGate-7081F FortiGate-7121F FortiGate-7121F-2 FortiGate-7121F-2-DC FortiGate-7121F-DC	6.4.12	1914

FortiOS 6.2

FortiGate Model	FortiOS Version	FortiOS Build
FortiGate-80D	6.2.13	5238
FortiGate-200F, FortiGate-201F	6.2.13	7249
FortiGate-1800F, FortiGate-1800F-DC FortiGate-1801F, FortiGate-1801F-DC	6.2.9	7197
FortiGate-2600F, FortiGate-2600F-DC FortiGate-2601F, FortiGate-2601F-DC	6.2.9	7197
FortiGate-4200F, FortiGate-4200F-DC FortiGate-4201F, FortiGate-4201F-DC	6.2.9	7197
FortiGate-4400F, FortiGate-4400F-DC	6.2.9	7197
FortiGate-4401F, FortiGate-4401F-DC	6.2.9	7197
FortiGate-6000F FortiGate-6300F FortiGate-6300F-DC FortiGate-6301F FortiGate-6301F-DC FortiGate-6500F FortiGate-6500F-DC FortiGate-6501F FortiGate-6501F-DC	6.2.13	1271
FortiGate-7000E FortiGate-7030E FortiGate-7040E FortiGate-7060E FortiGate-7060E-8-DC	6.2.13	1271
FortiGate-7000F FortiGate-7081F FortiGate-7121F FortiGate-7121F-2 FortiGate-7121F-2-DC FortiGate-7121F-DC	6.2.13	1271
FortiWiFi-80F-2R-3G4G-DSL FortiWiFi-81F-2R-3G4G-DSL	6.2.6	7219
FortiWiFi-81F-2R-3G4G-POE	6.2.6	7099
FortiWiFi-81F-2R-3G4G-POE	6.2.6	7099

FortiCarrier models

Model	Firmware Version
FortiCarrier: FortiCarrier-3000D, FortiCarrier-3000F, FortiCarrier-3001F, FortiCarrier-3100D, FortiCarrier-3200D, FortiCarrier-3300E, FortiCarrier-3301E, FortiCarrier-3400E, FortiCarrier-3401E, FortiCarrier-3500F, FortiCarrier-3501F, FortiCarrier-3600E, FortiCarrier-3601E, FortiCarrier-3700D, FortiCarrier-3800D, FortiCarrier-3810D, FortiCarrier-3815D, FortiCarrier-3960E, FortiCarrier-3980E, FortiCarrier-4400F, FortiCarrier-4401F, FortiCarrier-4200F, FortiCarrier-4201F, FortiCarrier-5001D, FortiCarrier-5001E, FortiCarrier-5001E1 FortiCarrier-DC: FortiCarrier-3000D-DC, FortiCarrier-3100D-DC, FortiCarrier-3200D-DC, FortiCarrier-3400E-DC, FortiCarrier-3401E-DC, FortiCarrier-3600E-DC, FortiCarrier-3700D-DC, FortiCarrier-3800D-DC, FortiCarrier-3815D-DC, FortiCarrier-3960E-DC, FortiCarrier-3980E-DC, FortiCarrier-4400F-DC, FortiCarrier-4400F-DC, FortiCarrier-4200F-DC, FortiCarrier-4201F-DC FortiCarrier-VM: FortiCarrier-VM64, FortiCarrier-VM64-ALI, FortiCarrier-VM64-AWS, FortiCarrier-VM64-Azure, FortiCarrier-VM64-GCP, FortiCarrier-VM64-HV, FortiCarrier-VM64-RVM, FortiCarrier-VM64-NVM, FortiCarrier-VM64-NVM, FortiCarrier-VM64-NVM, FortiCarrier-VM64-NVM, FortiCarrier-VM64-NVM, FortiCarrier-VM64-NVM, FortiCarrier-VM64-NVM, FortiCarrier-VM64-NVM, FortiCarrier-NVM64-NVM, FortiCarrier-NVM64-NVM	7.0
FortiCarrier: FortiCarrier-3000D, FortiCarrier-3100D, FortiCarrier-3200D, FortiCarrier-3300E, FortiCarrier-3301E, FortiCarrier-3400E, FortiCarrier-3401E, FortiCarrier-3500F, FortiCarrier-3501F, FortiCarrier-3600E, FortiCarrier-3601E, FortiCarrier-3700D, FortiCarrier-3800D, FortiCarrier-3810D, FortiCarrier-3815D, FortiCarrier-3960E, FortiCarrier-3980E, FortiCarrier-4400F, FortiCarrier-4401F, FortiCarrier-4200F, FortiCarrier-4201F, FortiCarrier-5001D, FortiCarrier-5001E, FortiCarrier-5001E1 FortiCarrier-DC: FortiCarrier-3000D-DC, FortiCarrier-3100D-DC, FortiCarrier-3200D-DC, FortiCarrier-3400E-DC, FortiCarrier-3401E-DC, FortiCarrier-3600E-DC, FortiCarrier-3700D-DC, FortiCarrier-3800D-DC, FortiCarrier-3810D-DC, FortiCarrier-3815D-DC, FortiCarrier-3960E-DC, FortiCarrier-4200F-DC, FortiCarrier-4400F-DC, FortiCarrier-4400F-DC, FortiCarrier-4200F-DC, FortiCarrier-4201F-DC FortiCarrier-VM: FortiCarrier-VM64, FortiCarrier-VM64-ALI, FortiCarrier-VM64-AWS, FortiCarrier-VM64-Azure, FortiCarrier-VM64-GCP, FortiCarrier-VM64-HV, FortiCarrier-VM64-RVM, FortiCarrier-VM64-OPC, FortiCarrier-VM64-Xen	6.4
FortiCarrier: FortiCarrier-3000D, FortiCarrier-3100D, FortiCarrier-3200D, FortiCarrier-3300E, FortiCarrier-3301E, FortiCarrier-3400E, FortiCarrier-3401E, FortiCarrier-3600E, FortiCarrier-3601E, FortiCarrier-3700D, FortiCarrier-3800D, FortiCarrier-3810D, FortiCarrier-3960E, FortiCarrier-3980E, FortiCarrier-5001D, FortiCarrier-5001E, FortiCarrier-5001E1 FortiCarrier-DC: FortiCarrier-3000D-DC, FortiCarrier-3100D-DC, FortiCarrier-3200D-DC, FortiCarrier-3400E-DC, FortiCarrier-3401E-DC, FortiCarrier-3600E-DC, FortiCarrier-3700D-DC, FortiCarrier-3800D-DC, FortiCarrier-3810D-DC, FortiCarrier-3815D-DC, FortiCarrier-3960E-DC, FortiCarrier-3980E-DC FortiCarrier 6K and 7K: FortiCarrier-6000F, FortiCarrier-6300F, FortiCarrier-6301F, FortiCarrier-6501F, FortiCarrier-7000E, FortiCarrier-7030E, FortiCarrier-7040E, FortiCarrier-7060E, FortiCarrier-7000F, FortiCarrier-7121F, FortiCarrier-7121F-2	6.2

FortiCarrier 6K and 7K DC: FortiCarrier-6000F-DC, FortiCarrier-6300F-DC, FortiCarrier-6301F-DC, FortiCarrier-6501F-DC, FortiCarrier-7060E-8-DC, FortiCarrier-7121F-DC, FortiCarrier-7121F-2-DC

FortiCarrier-VM: FortiCarrier-VM64, FortiCarrier-VM64-ALI, FortiCarrier-VM64-AWS, FortiCarrier-VM64-Azure, FortiCarrier-VM64-GCP, FortiCarrier-VM64-HV, FortiCarrier-VM64-KVM, FortiCarrier-VM64-OPC, FortiCarrier-VM64-Xen

FortiCarrier special branch models

The following FortiCarrier models are released on special branches of FortiOS Carrier. FortiManager version 7.0.7 supports these models on the identified FortiOS Carrier version and build number.

For information about supported FortiCarrier models released with FortiOS Carrier firmware, see FortiCarrier models on page 32.

FortiCarrier 7.0

FortiCarrier Model	FortiCarrier Version	FortiCarrier Build
FortiCarrier-3200F FortiCarrier-3201F	7.0.10	6506
FortiCarrier-3700F FortiCarrier-3701F	7.0.10	6506
FortiCarrier-4800F FortiCarrier-4801F	7.0.10	6506
FortiCarrier-6000F FortiCarrier-6300F FortiCarrier-6300F-DC FortiCarrier-6301F FortiCarrier-6301F-DC FortiCarrier-6500F FortiCarrier-6500F-DC FortiCarrier-65001F FortiCarrier-6501F-DC	7.0.10	0117
FortiCarrier-7000E FortiCarrier-7030E FortiCarrier-7040E FortiCarrier-7060E FortiCarrier-7060E-8-DC	7.0.10	0117
FortiCarrier-7000F	7.0.10	0117

FortiCarrier Model	FortiCarrier Version	FortiCarrier Build
FortiCarrier-7081F		
FortiCarrier-7121F		
FortiCarrier-7121F-DC		
FortiCarrier-7121F-2		
FortiCarrier-7121F-2-DC		

FortiCarrier 6.4

FortiCarrier Model	FortiCarrier Version	FortiCarrier Build
FortiCarrier-3500F	6.4.6	5886
FortiCarrier-3501F	6.4.6	6132
FortiCarrier-6000F FortiCarrier-6300F FortiCarrier-6300F-DC FortiCarrier-6301F FortiCarrier-6301F-DC FortiCarrier-6500F FortiCarrier-6500F-DC FortiCarrier-65001F FortiCarrier-6501F-DC	6.4.12	1914
FortiCarrier-7000E FortiCarrier-7030E FortiCarrier-7040E FortiCarrier-7060E FortiCarrier-7060E-8-DC	6.4.12	1914
FortiCarrier-7000F FortiCarrier-7081F FortiCarrier-7121F FortiCarrier-7121F-DC FortiCarrier-7121F-2 FortiCarrier-7121F-2-DC	6.4.12	1914

FortiADC models

Model	Firmware Version
FortiADC: FortiADC-100F, FortiADC-120F, FortiADC-200D, FortiADC-200F, FortiADC-220F, FortiADC-300D, FortiADC-300F, FortiADC-400D, FortiADC-400D, FortiADC-400F, FortiADC-700D, FortiADC-1000F, FortiADC-1200F, FortiADC-1500D, FortiADC-2000D, FortiADC-2000F, FortiADC-2000F, FortiADC-4000D, FortiADC-4000F, FortiADC-4200F, FortiADC-5000F FortiADC VM: FortiADC-VM	6.2, 7.0
FortiADC: FortiADC-100F, FortiADC-200D, FortiADC-200F, FortiADC-220F, FortiADC-300D, FortiADC-300F, FortiADC-400D, FortiADC-400F, FortiADC-700D, FortiADC-1000F, FortiADC-1200F, FortiADC-1500D, FortiADC-2000D, FortiADC-2000F, FortiADC-2000F, FortiADC-4000D, FortiADC-4000F, FortiADC-4200F, FortiADC-5000F FortiADC VM: FortiADC-VM	6.0, 6.1

FortiAnalyzer models

Model	Firmware Version
FortiAnalyzer: FortiAnalyzer-150G, FortiAnalyzer-200F, FortiAnalyzer-300F, FortiAnalyzer-300G, FortiAnalyzer-400E, FortiAnalyzer-800F, FortiAnalyzer-800G, FortiAnalyzer-1000F, FortiAnalyzer-2000E, FortiAnalyzer-3000E, FortiAnalyzer-3000F, FortiAnalyzer-3000G, FortiAnalyzer-3500E, FortiAnalyzer-3500F, FortiAnalyzer-3500G, FortiAnalyzer-3700F, FortiAnalyzer-3900E FortiAnalyzer VM: FortiAnalyzer-DOCKER, FortiAnalyzer-VM64, FortiAnalyzer-VM64-AWS, FortiAnalyzer-VM64-Azure, FortiAnalyzer-VM64-GCP, FortiAnalyzer-VM64-HV, FortiAnalyzer-VM64-IBM, FortiAnalyzer-VM64-KVM, FortiAnalyzer-VM64-OPC, FortiAnalyzer-VM64-Xen	7.0
FortiAnalyzer: FortiAnalyzer-150G, FortiAnalyzer-200F, FortiAnalyzer-300F, FortiAnalyzer-300G, FortiAnalyzer-400E, FortiAnalyzer-800F, FortiAnalyzer-800G, FortiAnalyzer-1000E, FortiAnalyzer-1000F, FortiAnalyzer-2000E, FortiAnalyzer-3000E, FortiAnalyzer-3000F, FortiAnalyzer-3000G, FortiAnalyzer-3500E, FortiAnalyzer-3500G, FortiAnalyzer-3700F, FortiAnalyzer-3700G, FortiAnalyzer-3700F, FortiAnalyzer-3700G, FortiAnalyzer-VM64, FortiAnalyzer-VM64-ALI, FortiAnalyzer-VM64-ALI-OnDemand, FortiAnalyzer-VM64-AWS, FortiAnalyzer-VM64-AZure-OnDemand, FortiAnalyzer-VM64-Azure, FortiAnalyzer-VM64-Azure-OnDemand, FortiAnalyzer-VM64-GCP-OnDemand, FortiAnalyzer-VM64-HV, FortiAnalyzer-VM64-KVM, FortiAnalyzer-VM64-OPC, FortiAnalyzer-VM64-Xen	6.4
FortiAnalyzer: FAZ-200D, FAZ-200F, FAZ-300D, FAZ-300F, FAZ-300G, FAZ-400E, FAZ-800F, FAZ-1000D, FAZ-1000E, FAZ-1000F, FAZ-2000E, FAZ-3000D, FAZ-3000E, FAZ-3000F, FAZ-3000G, FAZ-3500E, FAZ-3500F, FAZ-3500G, FAZ-3700F and FAZ-3900E. FortiAnalyzer VM: FortiAnalyzer-DOCKER, FAZ-VM64, FAZ-VM64-Ali, FAZ-VM64-AWS, FAZ-VM64-AWS-OnDemand, FAZ-VM64-Azure, FAZ-VM64-GCP, FortiAnalyzer-VM64-GCP-OnDemand, FAZ-VM64-HV, FAZ-VM64-KVM, FAZ-VM64-OPC, and FAZ-VM64-XEN (Citrix XenServer and Open Source Xen).	6.2

FortiAuthenticator models

Model	Firmware Version
FortiAuthenticator: FAC-200D, FAC-200E, FAC-300F, FAC-400C, FAC-400E, FAC-800F, FAC-1000C, FAC-1000D, FAC-2000E, FAC-3000D, FAC-3000E FortiAuthenticator VM: FAC-VM	6.2, 6,3, 6.4

FortiCache models

Model	Firmware Version
FortiCache: FCH-400C, FCH-400E, FCH-1000C, FCH-1000D, FCH-3000C, FCH-3000D, FCH-3000E, FCH-3900E FortiCache VM: FCH-KVM, FCH-VM64	4.1, 4.2
FortiCache: FCH-400C, FCH-400E, FCH-1000C, FCH-1000D, FCH-3000C, FCH-3000D, FCH-3900E FortiCache VM: FCH-VM64	4.0

FortiDDoS models

Model	Firmware Version
FortiDDoS: FortiDDoS-2000F	6.3
FortiDDoS: FortiDDoS-200F, FortiDDoS-1500F	6.1, 6.2, 6.3
FortiDDoS VM: FortiDDoS-VM	

FortiDeceptor models

Model	Firmware Version
FortiDeceptor: FDC-1000F, FDC-1000G FortiDeceptor Rugged: FDCR-100G FortiDeceptor VM: FDC-VM	4.1
FortiDeceptor: FDC-1000F, FDC-1000G FortiDeceptor Rugged: FDCR-100G FortiDeceptor VM: FDC-VM	4.0
FortiDeceptor: FDC-1000F, FDC-3000D FortiDeceptor VM: FDC-VM	3.3

FortiFirewall models

Some of the following FortiFirewall models are released on special branches of FortiFirewall firmware. FortiManager version 7.0.7 supports these models on the identified FortiFirewall firmware version and build number.

Model	Firmware Version	Firmware Build
FortiFirewall: FortiFirewall-3001F	7.0	4955
FortiFirewall: FortiFirewall-3501F	7.0	4940
FortiFirewall: FortiFirewall-3980E FortiFirewall DC: FortiFirewall-3980E-DC	7.0	487
FortiFirewall VM: FortiFirewall-VM64	7.0	486
FortiFirewall: FortiFirewall-3980E, FortiFirewall-4200F, FortiFirewall-4400F FortiFirewall DC: FortiFirewall-3980E-DC FortiFirewall VM: FortiFirewall-VM64, FortiFirewall-VM64-KVM	6.4	1999
FortiFirewall: FortiFirewall-4401F FortiFirewall DC: FortiFirewall-4401F-DC	6.4	5423
FortiFirewall: FortiFirewall-2600F FortiFirewall DC: FortiFirewall-2600F-DC	6.4	5423
FortiFirewall: FortiFirewall-1801F FortiFirewall DC: FortiFirewall-1801F-DC	6.4	5423
FortiFirewall: FortiFirewall-3980E FortiFirewall DC: FortiFirewall-3980E-DC	6.2	1262
FortiFirewall: FortiFirewall-4200F	6.2.7	5141
FortiFirewall: FortiFirewall-4400F	6.2.7	5148

FortiFirewallCarrier models

The following FortiFirewallCarrier models are released on special branches of FortiFirewallCarrier firmware. FortiManager version 7.0.7 supports these models on the identified FortiFirewallCarrier firmware version and build number.

Model	Firmware Version	Firmware Build
FortiFirewallCarrier: FortiFirewallCarrier-3001F	7.0	4955
FortiFirewallCarrier: FortiFirewallCarrier-3501F	7.0	4940
FortiFirewallCarrier: FortiFirewallCarrier-4200F, FortiFirewallCarrier-4400F	6.4	1999

Model	Firmware Version	Firmware Build
FortiFirewallCarrier: FortiFirewallCarrier-4401F	6.4	5423
FortiFirewallCarrier: FortiFirewallCarrier-4200F, FortiFirewallCarrier-4400F	6.2.7	5148

FortiMail models

Model	Firmware Version
FortiMail: FE-60D, FE-200D, FE-200E, FE-200F, FE-400E, FE-400F, FE-900F, FE-1000D, FE-2000E, FE-3000F, FE-3000E, FE-3000E, FE-3000E FortiMail VM: FML-VM	7.0
FortiMail: FE-60D, FE-200D, FE-200E, FE-200F, FE-400E, FE-400F, FE-900F, FE-1000D, FE-2000E, FE-3000D, FE-3000E, FE-3200E FortiMail VM: FML-VM	6.2, 6.4

FortiProxy models

Model	Firmware Version
FortiProxy: FPX-400E, FPX-400G, FPX-2000E, FPX-2000G, FPX-4000E, FPX-4000G FortiProxy VM: FortiProxy-AWS, FortiProxy-Azure, FortiProxy-GCP, FortiProxy-HyperV, FortiProxy-KVM, FortiProxy-VM64	7.0
FortiProxy: FPX-400E, FPX-2000E, FPX-4000E FortiProxy VM: FortiProxy-KVM, FortiProxy-VM64	1.2, 2.0

FortiSandbox models

Model	Firmware Version
FortiSandbox: FSA-500F, FSA-1000D, FSA-1000F, FSA-2000E, FSA-3000D, FSA-3000E, FSA-3000F, FSA-3500D	4.0, 4.2
FortiSandbox DC: FSA-1000F-DC	
FortiSandbox-VM: FortiSandbox-AWS, FortiSandbox-Cloud, FSA-VM	
FortiSandbox: FSA-500F, FSA-1000D, FSA-1000F, FSA-2000E, FSA-3000D, FSA-3000E, FSA-3500D	3.1, 3.2
FortiSandbox DC: FSA-1000F-DC	
FortiSandbox-VM: FortiSandbox-AWS, FSA-VM	

FortiSOAR models

Model	Firmware Version
FortiSOAR VM: FortiSOAR-VM	6.0, 6.4, 7.0

FortiSwitch ATCA models

Model	Firmware Version
FortiController: FTCL-5103B, FTCL-5903C, FTCL-5913C	5.2
FortiSwitch-ATCA: FS-5003A, FS-5003B FortiController: FTCL-5103B	5.0
FortiSwitch-ATCA: FS-5003A, FS-5003B	4.3

FortiTester models

Model	Firmware Version
FortiTester: FortiTester-100F, FortiTester-2000D, FortiTester-2000E, FortiTester-2000F, FortiTester-2500E, FortiTester-3000E, FortiTester-3000F, FortiTester-4000E, FortiTester-4000F	7.0
FortiTester VM: FortiTester-VM, FortiTester-VM-ALI-BYOL, FortiTester-VM-ALI-PAYG, FortiTester-VM-AWS-BYOL, FortiTester-VM-AWS-PAYG, FortiTester-VM-AZURE-BYOL, FortiTester-VM-AZURE-PAYG, FortiTester-VM-GCP-BYOL, FortiTester-VM-GCP-PAYG, FortiTester-VM-KVM, FortiTester-VM-OCI-BYOL, FortiTester-VM-OCI-PAYG	
FortiTester: FortiTester-60F, FortiTester-100F, FortiTester-2000D, FortiTester-2000E, FortiTester-2000F, FortiTester-2500E, FortiTester-3000E, FortiTester-3000F, FortiTester-4000F, FortiTester-4000F	4.2
FortiTester VM: FortiTester-VM, FortiTester-VM-ALI-BYOL, FortiTester-VM-ALI-PAYG, FortiTester-VM-AWS-BYOL, FortiTester-VM-AWS-PAYG, FortiTester-VM-AZURE-BYOL, FortiTester-VM-AZURE-PAYG, FortiTester-VM-GCP-BYOL, FortiTester-VM-GCP-PAYG, FortiTester-VM-KVM, FortiTester-VM-OCI-BYOL, FortiTester-VM-OCI-PAYG	
FortiTester: FortiTester-60F, FortiTester-100F, FortiTester-2000D, FortiTester-2000E, FortiTester-2000F, FortiTester-2500E, FortiTester-3000E, FortiTester-3000F, FortiTester-4000F, FortiTester-4000F	4.1
FortiTester VM: FortiTester-VM, FortiTester-VM-ALI-BYOL, FortiTester-VM-ALI-PAYG, FortiTester-VM-AWS-BYOL, FortiTester-VM-AWS-PAYG, FortiTester-VM-AZURE-BYOL, FortiTester-VM-AZURE-PAYG, FortiTester-VM-GCP-BYOL, FortiTester-VM-GCP-PAYG, FortiTester-VM-KVM, FortiTester-VM-OCI-BYOL, FortiTester-VM-OCI-PAYG	

FortiWeb models

Model	Firmware Version
FortiWeb: FortiWeb-100D, FortiWeb-100E, FortiWeb-400C, FortiWeb-400D, FortiWeb-400E, FortiWeb-600D, FortiWeb-600E, FortiWeb-1000D, FortiWeb-1000E, FortiWeb-2000E, FortiWeb-2000F, FortiWeb-3000CFSX, FortiWeb-3000D, FortiWeb-3000DFSX, FortiWeb-3000E, FortiWeb-3000F, FortiWeb-3010E, FortiWeb-4000C, FortiWeb-4000D, FortiWeb-4000E, FortiWeb-4000F FortiWeb VM: FortiWeb-Azure, FortiWeb-Azure_OnDemand, FortiWeb-Docker, FortiWeb-GCP, FortiWeb-GCP_OnDemand, FortiWeb-HyperV, FortiWeb-VM, FortiWeb-XENOpenSource, FortiWeb-XENServer	6.4, 7,0
FortiWeb: FortiWeb-100D, FortiWeb-100E, FortiWeb-400C, FortiWeb-400D, FortiWeb-400E, FortiWeb-600D, FortiWeb-600E, FortiWeb-1000D, FortiWeb-1000E, FortiWeb-2000E, FortiWeb-3000C, FortiWeb-3000CFSX, FortiWeb-3000D, FortiWeb-3000DFSX, FortiWeb-3000E, FortiWeb-3010E, FortiWeb-4000C, FortiWeb-4000D, FortiWeb-4000E FortiWeb VM: FortiWeb-Azure, FortiWeb-Azure_OnDemand, FortiWeb-Docker, FortiWeb-GCP, FortiWeb-GCP_OnDemand, FortiWeb-HyperV, FortiWeb-VM, FortiWeb-XENOpenSource, FortiWeb-XENServer	6.3

Resolved Issues

The following issues have been fixed in 7.0.7. To inquire about a particular bug, please contact Customer Service & Support.

AP Manager

Bug ID	Description
822525	FortiManager does not take the per device mapping authentication config for SSID under the Wifi Profiles.
824032	Some of the FAPs Radio configuration settings under the AP's profile are missing.
853345	The clients are connected to the Wireless Access Point; however, "clients" section under the diagnostics & tools of AP does not display any info.

Device Manager

Bug ID	Description
789249	FortiManager does not have Logging Options after enabling One-Arm Sniffer under Interface.
789544	Status of the "Firmware Template" has been changed to "Unknown" after upgrade.
794764	FortiGate Modem Interface is not visible under Device Manager.
800191	During the ZTP deployment, "set hostname" command does not push to FortiGate.
801547	When removing an entry in the static route template, static route entries are shifted and the installation fails.
807771	FortiManager unsets the gateway settings in SDWAN template after upgrading ADOM from v6.4 to v7.0.
810936	After Upgrade, managed FortiAnalyzer on FortiManager does not display the Traffic logs under the <i>Log View</i> for HA devices.
812213	Default factory setting on FortiGate does not match with its default factory setting on FortiManager's DB. This causes status conflict if FortiGate is added to the FortiManager using the "Add Model Device" method.
815901	The router static entries created by IPSEC template are deleted and re-created after upgrade.
817346	Editing interface with normalized interface mapping displays some unnecessary messages for mapping change.

Bug ID	Description
818905	FortiManager unsets the certificate for "endpoint-control fctems" setting during the installation.
828897	SD-WAN Monitor map doesn't load all devices.
829404	SD-WAN Widget does not display any data for "Bandwidth Overview" and "Traffic Growth" under the Managed Devices' dashboard.
835106	FortiManager cannot sync its devices with FortiAnalyzer when adding it to the <i>Device Manager</i> ; it displays the error message "Serial number already in use".
836933	Changes on the External-Resource settings from ADOMs for specific VDOMs/FGTs alter the External-Resource settings for other ADOMs and VDOMs.
837213	Browser may crash when clicking "view diff" to compare with current device config. This might happen due to network slowness.
839334	FortiManager does not allow empty value for "Interface Preference" as SD-WAN Rules under the SD-WAN Templates.
845656	When BGP is enabled and no IP address is defined for <code>set-ip-nexthop</code> under the <code>route-map</code> config, FortiManager tries to set the IP to 0.0.0.0, and this may break the BGP network.
850471	FortiManager is attempting to modify replacement messages after upgrade, which leads to installation failure.
853061	Installation fails as FortiManager attempts configuring "allowas-in6" on neighbor when configuring router bgp via BGP template.
853810	Failed to edit the managed devices to modify the location.
855032	FortiManager displays the total devices/VDOMs count wrongly when split VDOM enabled on FortiGates.
855425	System Template and CLI Template config did not install to all model device FortiGates.
856207	FortiGate's WAN1 interface cannot be edited via FortiManager's GUI.
859249	After upgrade, 'Firmware Templates' under the <i>Device Manager</i> is blank. Even new entries cannot be created.
859638 860071	FortiManager's SD-WAN Monitor does not display the Health Check status correctly.
861220	Leaving the SD-WAN member empty when configuring the SD-WAN using the template fails due to the syntax differences between FortiGate and FortiManager.
861238	SD-WAN Monitor, under Device Manager > Monitors, displays an Unknown status (a grey question mark) icon for HA devices under the Map View.
866243	The <i>SD-WAN Monitor</i> info for specific devices are not consistent withthe map view SD-WAN interface status (based on performance SLA).
866247	Unable to change the static route "Description" section in the <i>Device Manager</i> without editing the static route.

Bug ID	Description
870848	SD-WAN Monitor under Device Manager > Monitors tab does not display any FortiGate devices which are running in 6.2 version.
872865	FortiManager attempts to set a default value like "system cluster-sync" on FortiGate and this causes installation failure.
874811	FortiManager tries to set the "set-ip-nexthop" to "0.0.0.0" during the installation.
874831	FortiManager attempts to install unknown and undesired static route when modifying or adding some new static routes.
876040	Status of Certificates is displayed as "pending" under the System's Certificates.

FortiSwitch Manager

Bug ID	Description
818842	FortiManager displays "Failed loading data" for "Security Policy", "LLDP Profile", and "QoS Policy" features when editing ports in Per-device mode FortiSwitch Management.
868949	Installation fails as FortiSwitch Manager creates an alias name longer than the total limit 25 characters.
872802	FortiManager automatically sets "default" as dnsfilter-profile under dns-server for fortilink interface.

Global ADOM

Bug ID	Description
826522	Unable to remove global object from Global Database in workspace mode.
868212	Assigning global policies to ADOMS by admins with access to specific ADOMs fails.
870944	Global Policy Assignment displays the following error (Double global assignment exists).

Others

Bug ID	Description
711100	FortiManager does not handle RMA and replaced FortiGates efficiently when ZTP has been used.

Bug ID	Description
713714	The schedule for firmware upgrade for FortiGates does not work if the upgrade request is issued from the CLI, instead firmware upgrade starts immediately.
745958	Unable to config ipsec tunnel using the ipsec tunnel template.
777028	FortiManager does not support the FortiCarrier-7121F.
788006	FortiManager consumes license count for the Admin Type VDOMs.
814425	Sorting FortiExtenders by Network, RSSI, RSRP, RSRQ, and SINR does not work properly.
816936	FortiManager does not support the FGT/FGC 7KE/7KF syntax.
820921	FortiManager displays incorrect device firmware versions for FortiSandbox and FortiMail.
822263	Service Status under FortiGuard does not display the secondary Service status of the FortiGate's cluster correctly.
822642	FortiManager JSON API Documentation does not provide accurate definition for the 'pkg' variable under the "/pm/config/adom/{adom}/pkg/{pkg}/" path.
832351	FortiManager does not allow users to enter to the root ADOM; it displays the "ADOM license was expired" message.
838638	FortiGates are upgraded successfully via FortiManager's Group Firmware upgrade feature; however, the task monitor displays "Image upgrade failed" for some of the FortiGates.
838949	Using the 'refresh' feature in the FortiExtender GUI does not refresh the stats of (RSSI, RSRP, etc.) of the associated devices.
839586	FortiManager does not save applying the configuration of "Enable AntiVirus and IPS service for FortiDeceptor" under FortiGuard settings pane.
841436	exec fmpolicy copy-adom-object command does not support the device group feature.
845753	IPSec installation fails on Google Cloud Platform (GCP) ONDEMAND FortiGate.
850377	In Workflow Mode, when new session is created, the Policies disappear.
850467	Unprivileged Users might be able to disclose unauthorized information via API.
851354	Installation while using CLI templates may fail and create the "securityconsole" Application crash.
855840	'allowaccess' on interfaces completely removed on GCP ONDEMAND FortiGate.
857659	FortiManager did not download the "Al Malware Engine" Package from FortiGuard Server.
865200	Users encountered unsatisfactory performance of FortiManager due to several crashes on the "Application fmgd" process.
870893	Unable to install pp to FortiGates, after FortiManager's DB got restored.
871608	Unable to retrieve routing information from FortiGate via FortiManager when there is a large routing table.
874369	Upgrading FortiManager fails due to some invalid data for managed FortiExtender's Objects.

Bug ID	Description
876425	FortiManager does not display the output of the "execute dmserver showconfig".
891869	FortiManager wrongly recommends lower version for upgrade the FortiGates.

Policy and Objects

Bug ID	Description
585177	FortiManager is unable to create VIPv6 virtual server objects.
698838	"Download Conflict File" does not display all of the firewall objects conflicts when importing policy packages from FortiGate to FortiManager.
738988	FortiManager does not detect the settings related to Web Cache Communication Protocol (WCCP) in SSLVPN Policies on the FortiGate.
739489	It's not possible to enable NAT with Outgoing Interface Address by directly right-clicking on the NAT section of a firewall policy.
741269	Unable to install configuration to FortiGates due to the error message "Resource temporarily unavailable".
752993	VPN IPSEC installation fails as phase1 settings on FortiManager are not consistent with the ones on FortiOS.
774058	Rule list order may not be saved under File Filter Profile.
778171	After the upgrade, FortiManager is changing the "config antivirus quarantine" setting; this fails the installation.
803460	"User Definitions" entries under the "User & Authentication" cannot be removed from FortiManager.
810073	Fail to import the firewall policy due to the "interface mapping undefined" error message.
814364	FortiManager does not support the FCT EMS prefix therefore policies with ZTNA Tags cannot be installed properly to the FortiGates.
814468	FortiManager purges 'gcp-project-list' and unsets several values from GCP sdn-connector.
819847	FortiManager displays a false warning message "Duplicate Objects With Same Values" when creating the Firewall Objects' Service entries under the <i>Policy & Objects</i> .
824652	Under the "Advanced Options" for firewall policy, "session-ttl" feature cannot be set to "never".
827416	FortiManager does not display any copy failure errors when utilized objects do not have any default values or per-device mapping.
827602	Unable to import EMS Tags from EMS Server.
827607	The enable/disable status feature for the EMS Connector is not available on FortiManager.

Bug ID	Description
834806	Installation fails due to extra back slashes when installing the custom IPS signatures to the FortiGates.
835087	Policies cannot be edited as FortiManager displays a warning message "Please select a SSL/SSH Inspection profile" in ADOM 6.2.
841492	FortiManager unsets the system HA settings after pushing an unsuccessful installation Policy Package to FortiGates.
846634	GUI does not allow to edit the custom Application and Filter Overrides
847932	Hit count for a policy package does not always match the total count of all installation targets.
848666	"Install Device" task stuck without any progress when installing the templates and firewall policies to the FortiGates.
850105	Unable to perform Apply & Refresh on EMS Connector.
853347	ZTNA tags name/format from EMS/FortiGates don't match with the ones from FortiManager's DB.
858183	After firmware's upgrade, virtual wire pair interfaces are missing in virtual wire pair interface policy.
859217	Rearranging the Destination NAT (DNAT) objects whose names contain special characters displays an error message "object does not exist".
862014 880359	FortiManager is purging 'replacement message group custom' configuration after install verification fails.
862727	Policy Package installation failed due to the error "native vlan must be set" message.
862839	Cloning the Policy Packages on FortiManager creates the duplicate UUIDs.
863882	'Last Modified Time' field is empty when exporting Policy Packages to Excel.
866724	Copy Failed error has been observed with the error message "Virtual server limit reached!"; this limit is 50 for FGT AWS ONDEMAND.
867809	During installation, FortiManager unsets status for the proxy policies.
868937	GUI VIP Mapped IPv6 Address/Range gives "Mapping to IP 0 not allowed".
870688	Editing the "Install On" changes the Policy status to "Modified" for all FortiGates existing on that rule.
870800	Even though each interface is mapped to be used in specific VDOMs, the already mapped interface still can be selected for other VDOMs.
873896	Unable to remove "(null)" objects under "endpoint-control".
874188	Installation fails due to FortiManager's attempts to remove the "endpoint-control fctems" entries.
875547	Policy & Package cannot be imported, if the type of firewall address in FGT is "interface-subnet" and subnet's value is different with its value on FortiManager.

Bug ID	Description
875980	FortiManager unsets EMS connector Serial Number and the tenant-id during the installation.
881857	Multiple security console Application crashes have been observed during the Policy Package installation when static router template and router static entry in device db are used.
882996	Unable to install to FortiGates when using null values for "local-gw6" and "remote-gw6".
889563	FortiManager, for ADOM version 6.4, does not support Creating, Importing, or Inserting Above and Below actions for a deny policy with a "Log Violation Traffic" disabled.

Revision History

Bug ID	Description
738376	Config revision diff check may highlight the differences in config even though both revisions are exactly the same.

Services

Bug ID	Description
783422	FortiManagers configured in closed network do not support keeping the multiple entitlement copies in FortiManager's Database.
820400	In closed network scenario, when FortiManager loses the connection to Local FortiGuard, eventually licenses become invalid.

System Settings

Bug ID	Description
753204	Admins of a specific ADOM are able to see tasks of others ADOMs.
848934	SNMPv3 does not work properly on FortiManager and FortiAnalyzer.
850469	Radius group attribute filter does not work with Microsoft NFS.
851029	FortiManager's HA cluster breaks after upgrading the FortiManager.
853353	SDWAN Monitor Map does not show up when admin profile has been set to "None" for System Settings.
862814	Event logs did not log FortiManager admins and their actions on managed devices.

Bug ID	Description
864041	SNMPv3 stopped working after upgrading the FortiManager.
864420	The presence of the default system admin information in the "sysconfdef" directory files may pose a potential security risk. Hence, it is advised to remove this potential security concern from these def files.
864931	Unable to login into FortiManager using TACACS and Radius credentials.
868706	SSO admin users do not have the same permissions as local users with the same assigned profiles.
873078	FortiManagers HA cannot be configured as the initial sync never completes.

VPN Manager

Bug ID	Description
762401	FortiManager is unable to preserve the Specify custom IP ranges option for SSL VPN Address range setting.
798995	It's not possible to delete an SSL VPN portal profile from FortiManager GUI if the profile has been already installed.

Common Vulnerabilities and Exposures

Visit https://fortiguard.com/psirt for more information.

Bug ID	CVE references
866168	FortiManager 7.0.7 is no longer vulnerable to the following CVE Reference: • CVE-2023-25609
872711	FortiManager 7.0.7 is no longer vulnerable to the following CVE Reference: • CVE-2023-22642

Known Issues

The following issues have been identified in 7.0.7. To inquire about a particular bug or to report a bug, please contact Customer Service & Support.

AP Manager

Bug ID	Description
861941	FortiManager attempts to install "arrp-profile" even if "darrp" is disabled.

Device Manager

Bug ID	Description
752443	Vertical scroll bar is missing in SD-WAN configuration.
803425	Installation failed due to the some of the "os-check-list" items which are not supported by the FortiGates anymore.
838462	Adding device using "Add Model HA Cluster" feature failed as FortiManager does not allow "virtual switch interfaces" being used as "heartbeat interfaces".
864588	Firmware Template under the Device Manager does not work properly. It might display "No Device".
891341	Installation fails due to the Copy failure error; system template created with some empty string values which are assigned to devices.
896998	Unable to get access to the Certificates via <i>Device Manager > DEVICE_NAME > VDOM_NAME > System</i> .
902316	Unable to delete unused Template Groups.
909867	FortiManager attempts to configure unsupported syntax for "sdwan health-check".

Global ADOM

Bug ID	Description
906058	Firewall address cannot be deleted from Global ADOM; it displays an error message indicating that the object is being used in ADOM root.

Others

Bug ID	Description
777831	When FortiAnalyzer is added as a managed device to FortiManager, the <i>Incident & Event</i> tile will be displayed instead of the <i>FortiSoC</i> tile.
851586	FortiManager displays "invalid scope" errors when running the "diagnose cdb check policy-packages" command.
897157	Unexpected changes in existing static routes, created by static route template after upgrade to 7.0.7, 7.2.2, 7.4.0.
899570	Unable to add the "FortiGateRugged-60F" FGT to the FortiManager.
899750	ADOM upgrade makes the Policy Packages status modified.
919088	GUI may not work properly in Google Chrome and Microsoft Edge version 114.

Policy & Objects

Bug ID	Description
751443	FortiManager displays policy installation copy failures error when IPSec template gets unassigned. Workaround: Instead of unassigning IPSec template, modify IPSec template, replace the reference to IPSec tunnel interface with another interface. Please ensure a fresh FortiManager backup is created prior to any changes.
793240	 FortiManager fails to retrieve FortiGate's configuration when external-resource objects include a "g-" prefix. There are two workarounds; use the approach that works best for your environment. If it is possible, create a new backup of your FMG and FGT(s) before making any changes: First workaround approach: Re-create all threat feeds locally in VDOM configuration and update policies and security profiles that reference them to the local threat feed vs. the global feed. Delete the global threat feed objects. Second workaround approach: Perform policy reinstallation. FMG adds original threat feed objects within the VDOM configuration without the 'g' prefix. FMG reports 'install OK/verify FAIL' at the end of the policy installation. Run scripts to delete the global threat feed objects (objects with the 'g' prefix) from the FGT. Retrieve the FGT configuration from FMG. Perform another policy installation to update the configuration synchronization status between the FGT and FMG. No commands are pushed during this stage according to the install wizard.

Bug ID	Description
821114	EMS ZTNA Tags in FortiManager and FortiGate are using different naming convention; therefore, installing the policies with those tags to FortiGates does not work.
845022	SDN Connector failed to import objects from VMware VSphere.
866826	Failed to modify Virtual Server addresses in Firewall Polices with Deny Action.
880575	When using the "reinstall policy" option to install to devices with different policy packages, the corresponding event log shows the same policy package pushed to all devices.
889068	Unable to push policies when VDOMs are in different ADOMs.
896491	Installation fails with unclear error message: "vdom copy failed".
898334	Policy Package Export to Excel is not working for all policy types.
898334	Policy Package Export to Excel is not working for all policy types.

Revision History

Bug ID	Description
801614	FortiManager might display an error message "Failed to create a new revision." for some FortiGates, when retrieving their configurations.

System Settings

Bug ID	Description
825319	FortiManager fails to promote a FortiGate HA member (running on firmware 7.2.0 to 7.2.4) to the Primary.
853429	Creating FortiManager's configuration backup via scp cannot be done.
897945	The configured theme of FortiManager is not displayed prior to logging in.

VPN Manager

Bug ID	Description
784385	If policy changes are made directly on the FortiGates, the subsequent PP import creates faulty dynamic mappings for VPN Manager.
	Workaround:

Bug ID	Description
	It is strongly recommended to create a fresh backup of the FortiManager's configuration prior to the workaround. Perform the following command to check & repair the FortiManager's configuration database. diagnose cdb check policy-packages <adom> After running this command, FortiManager will remove the invalid mappings of vpnmgr interfaces.</adom>
857051	Installing a policy package with IPSec VPN to FortiGates fail with the following error: "TCL error(The remote gateway is a duplicate of another IPsec gateway entry)".

Appendix A - FortiGuard Distribution Servers (FDS)

In order for FortiManager to request and retrieve updates from FDS, and for FortiManager to serve as an FDS, please configure the necessary settings on all devices between FortiManager and FDS, or between FortiManager and FortiGate devices based on the following items:

- FortiManager accesses FDS for antivirus and attack updates through TCP/SSL port 443.
- If there is a proxy server between FortiManager and FDS, FortiManager uses port 80 to communicate with the proxy server by default, and connects to the proxy server using HTTP protocol.
- If FortiManager manages a FortiGate device located behind a proxy server, the proxy server permits TCP/SSL traffic to pass through port 443.

FortiGuard Center update support

You can configure FortiManager as a local FDS to provide FortiGuard updates to other Fortinet devices and agents on your network. The following table lists which updates are available per platform:

Platform	Update Service	Query Service
FortiGate	✓	✓
FortiADC	✓	
FortiCache	✓	
FortiCarrier	✓	✓
FortiClient	✓	
FortiDeceptor	✓	✓
FortiDDoS	✓	
FortiEMS	✓	
FortiMail	✓	✓
FortiProxy	✓	✓
FortiSandbox	✓	✓
FortiSOAR	✓	
FortiTester	✓	
FortiWeb	✓	

Appendix B - Default and maximum number of ADOMs supported

This section identifies the supported number of ADOMs for FortiManager hardware models and virtual machines.

Hardware models

FortiManager supports a default number of ADOMs based on hardware model.

Some hardware models support an ADOM subscription license. When you purchase an ADOM subscription license, you increase the number of supported ADOMs. For example, you can purchase an ADOM subscription license for the FMG-3000G series, which allows you to use up to a maximum of 8000 ADOMs.

Other hardware models do not support the ADOM subscription license. For hardware models that do not support the ADOM subscription license, the default and maximum number of ADOMs is the same.

FortiManager Platform	Default number of ADOMs	ADOM license support?	Maximum number of ADOMs
200G Series	30		30
300F Series	100		100
400G Series	150		150
1000F Series	1000		1000
2000E Series	1200		1200
3000G Series	4000	✓	8000
3700G Series	10,000	✓	12,000

For FortiManager F series and earlier, the maximum number of ADOMs is equal to the maximum devices/VDOMs as described in the FortiManager Data Sheet.

Virtual Machines

FortiManager VM subscription license includes five (5) ADOMs. Additional ADOMs can be purchased with an ADOM subscription license.

For FortiManager VM perpetual license, the maximum number of ADOMs is equal to the maximum number of Devices/VDOMs listed in the FortiManager Data Sheet.



FortiManager VM subscription and perpetual licenses are stackable.



modify, transfer, or otherwise revise this publication without notice, and the most current version of the publication shall be applicable.